2

## Registered Voters 861 - Total Ballots 225 : 26.13%

Party Distribution			STATE AUDITOR (REPUBLICAN PARTY)		
Total Ballots	225		Vote For 1 Total Votes	198	
	220				
NON-PARTISAN	0	0%	DAVID GREGORY	36	18.18%
REPUBLICAN PARTY	204	90.67%	SCOTT FITZPATRICK	162	81.82%
DEMOCRATIC PARTY	21	9.33%			
LIBERTARIAN PARTY	0	0%	US REPRESENTATIVE DISTRICT 7		
CONSTITUTION PARTY	0	0%	(REPUBLICAN PARTY)		
			Vote For 1		
US SENATOR			Total Votes	200	
(REPUBLICAN PARTY)			JAY WASSON	41	20.50%
Vote For 1			ERIC BURLISON	70	35.00%
Total Votes	203		AUDREY RICHARDS	3	1.50%
PATRICK A LEWIS	3	1.48%	CAMILLE LOMBARDI-OLIVE	3	1.50%
ERIC SCHMITT	106	52.22%	SAM ALEXANDER	14	7.00%
BILLY LONG	28	13.79%	ALEX BRYANT	24	12.00%
ERIC GREITENS	30	14.78%	PAUL WALKER	3	1.50%
BERNIE MOWINSKI	1	0.49%	MIKE MOON	42	21.00%
C.W. GARDNER	0	0%			
DESHON PORTER	0	0%	STATE REPRESENTATIVE DISTRIC	CT 158	
VICKY HARTZLER	26	12.81%	(REPUBLICAN PARTY)		
DAVE SIMS	1	0.49%			
MARK McCLOSKEY	8	3.94%	Vote For 1	474	
ERIC McELROY	0	0%	Total Votes	174	
DENNIS LEE CHILTON	0	0%	SCOTT CUPPS	174	100.00%
ROBERT ALLEN	0	0%			
DAVE SCHATZ	0	0%	ASSOCIATE CIRCUIT JUDGE DIVIS		
HARTFORD TUNNELL	0	0%	(REPUBLICAN PARTY)		
KEVIN C. SCHEPERS	0	0%			
RICKEY JOINER	0	0%	Vote For 1		
ROBERT OLSON	0	0%	Total Votes	168	
RUSSEL PEALER BREYFOGEL	0	0%	JOHNNIE COX	168	100.00%
Jr			L		
DARRELL LEON McCLANAHAN	0	0%	ASSOCIATE CIRCUIT JUDGE DIVIS		
114			(REPUBLICAN PARTY)		
CURTIS D. VAUGHN	0	0%			
		)	Vote For 1		
			Total Votes	165	
			ROBERT "BOB" FOULKE	165	100.00%

Precinct Summary Report PRIMARY ELECTION - TUESDAY, AUGUST 2, 2022 BARRY COUNTY, MISSOURI Election Results MONETT RURAL/CAPPS CREEK UNOFFICIAL MONETT RURAL/CAPPS CREEK

0

Date: 8/2/2022 Time: 8:13:06 PM CDT Page 2/3

# Registered Voters 861 - Total Ballots 225 : 26.13%

PRESIDING COMMISSIONER (REPUBLICAN PARTY)			COLLECTOR OF REVENUE (REPUBLICAN PARTY)		
Vote For 1 Total Votes	188		Vote For 1 Total Votes	173	
CHAD JOHNSON STEVE BLANKENSHIP	46 <b>83</b>	24.47% <b>44.15%</b>	SKYLER BOWMAN	173	100.00%
ANDREW W. HENBEST	59	31.38%	US SENATOR (DEMOCRATIC PARTY)		
COUNTY CLERK (REPUBLICAN PARTY)			Vote For 1 Total Votes	21	
Vote For 1 Total Votes	168		LEWIS ROLEN	0	0%
JOYCE ENNIS	168	100.00%	GENA ROSS CARLA COFFEE WRIGHT JOSH SHIPP	1 2 0	4.76% 9.52% 0%
CIRCUIT CLERK (REPUBLICAN PARTY)			SPENCER TODER	0 3	0% 0% 14.29%
Vote For 1 Total Votes	175		JEWEL KELLY CLARENCE (CLAY) TAYLOR	1 0	4.76% 0%
CRAIG WILLIAMS	175	100.00%	PAT KELLY TRUDY BUSCH VALENTINE	0 14 0	0% 66.67%
RECORDER OF DEEDS (REPUBLICAN PARTY)	-		RONALD (RON) WILLIAM HARRIS	0	0%
Vote For 1 Total Votes	173		STATE AUDITOR (DEMOCRATIC PARTY)		
DANIELLE STILL	173	100.00%	Vote For 1 Total Votes	19	
TREASURER (REPUBLICAN PARTY)			ALAN GREEN	19	100.00%
Vote For 1 Total Votes	169		US REPRESENTATIVE DISTRICT 7 (DEMOCRATIC PARTY)		
GRETTA TRIPP	169	100.00%	Vote For 1 Total Votes	19	
PROSECUTING ATTORNEY (REPUBLICAN PARTY)			JOHN M. WOODMAN KRISTEN RADAKER-SHEAFER BRYCE F. LOCKWOOD	5 <b>12</b> 2	26.32% <b>63.16%</b> 10.53%
Vote For 1 Total Votes	170			<u>د</u>	
AMY BOXX	170	100.00%			

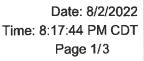
Precinct Summary Report PRIMARY ELECTION - TUESDAY, AUGUST 2, 2022 BARRY COUNTY, MISSOURI Election Results MONETT RURAL/CAPPS CREEK UNOFFICIAL MONETT RURAL/CAPPS CREEK

Date: 8/2/2022 Time: 8:13:06 PM CDT Page 3/3

Registered Voters 861 - Total Ballots 225 : 26.13%

US SENATOR (LIBERTARIAN PARTY)		
Vote For 1 Total Votes	0	
JONATHAN DINE	0	0%
STATE AUDITOR (LIBERTARIAN PARTY)		
Vote For 1 Total Votes	0	
JOHN A. HARTWIG Jr.	0	0%
US REPRESENTATIVE DISTRICT 7 (LIBERTARIAN PARTY)		
Vote For 1 Total Votes	0	
KEVIN CRAIG	0	0%
US SENATOR (CONSTITUTION PARTY)		
Vote For 1 Total Votes	0	
PAUL VENABLE	0	0%

Precinct Summary Report PRIMARY ELECTION - TUESDAY, AUGUST 2, 2022 BARRY COUNTY, MISSOURI Election Results ROARING RIVER UNOFFICIAL ROARING RIVER



### Registered Voters 981 - Total Ballots 290 : 29.56%

Party Distribution			STATE AUDITOR (REPUBLICAN PARTY)		
			Vote For 1		
Total Ballots	290		Total Votes	229	
NON-PARTISAN	0	0%	DAVID GREGORY	55	24.0
REPUBLICAN PARTY	233	80.34%	SCOTT FITZPATRICK	174	75.9
DEMOCRATIC PARTY	57	19.66%			-
LIBERTARIAN PARTY	0	0%	US REPRESENTATIVE DISTRICT 7		
CONSTITUTION PARTY	0	0%	(REPUBLICAN PARTY)		
US SENATOR			Vote For 1	- 1 -	
(REPUBLICAN PARTY)			Total Votes	218	
			JAY WASSON	54	24.
Vote For 1	<i></i>		ERIC BURLISON	70	32.
Total Votes	228		AUDREY RICHARDS	11	5.
PATRICK A LEWIS	1	0.44%	CAMILLE LOMBARDI-OLIVE	4	1.
ERIC SCHMITT	90	39.47%	SAM ALEXANDER	13	5.
BILLY LONG	42	18.42%	ALEX BRYANT	24	11.
ERIC GREITENS	48	21.05%	PAUL WALKER	5	2.
BERNIE MOWINSKI	1	0.44%	MIKE MOON	37	16.
C.W. GARDNER	0	0%			_
DESHON PORTER	0	0%	STATE REPRESENTATIVE DISTRICT	158	
VICKY HARTZLER	31	13.60%	(REPUBLICAN PARTY)		
DAVE SIMS	2	0.88%			
MARK McCLOSKEY	4	1.75%	Vote For 1	200	
ERIC McELROY	6	2.63%	Total Votes	200	
DENNIS LEE CHILTON	0	0%	SCOTT CUPPS	200	100.
ROBERT ALLEN	1	0.44%			
DAVE SCHATZ	0	0%	ASSOCIATE CIRCUIT JUDGE DIVISIO		
HARTFORD TUNNELL	1	0.44%	(REPUBLICAN PARTY)		
KEVIN C. SCHEPERS	0	0%	, , , , , , , , , , , , , , , , , , ,		
RICKEY JOINER	0	0%	Vote For 1	197	
ROBERT OLSON	0	0%	Total Votes	191	
RUSSEL PEALER BREYFOGEL	0	0%		197	100.
Jr DARRELL LEON McCLANAHAN	1	0.44%			
	•			JN II	
CURTIS D. VAUGHN	0	0%	(REPUBLICAN PARTY)		
			Vote For 1		
			Total Votes	193	
			• • • • • • • • • • • • • • • • • • •		

**ROBERT "BOB" FOULKE** 193 100.00% Precinct Summary Report PRIMARY ELECTION - TUESDAY, AUGUST 2, 2022 BARRY COUNTY, MISSOURI Election Results ROARING RIVER UNOFFICIAL ROARING RIVER

Date: 8/2/2022 Time: 8:17:44 PM CDT Page 2/3

Registered Voters 981 - Total Ballots 290 : 29.56%

PRESIDING COMMISSIONER (REPUBLICAN PARTY)			COLLECTOR OF REVENUE (REPUBLICAN PARTY)		
Vote For 1 Total Votes	223		Vote For 1 Total Votes	204	
CHAD JOHNSON STEVE BLANKENSHIP	93 <b>103</b>	41.70% <b>46.19%</b>	SKYLER BOWMAN	204	100.00%
ANDREW W. HENBEST	27	12.11%	US SENATOR (DEMOCRATIC PARTY)		
COUNTY CLERK (REPUBLICAN PARTY)			Vote For 1 Total Votes	57	
Vote For 1 Total Votes	199		LEWIS ROLEN	0	0%
JOYCE ENNIS	199	100.00%	GENA ROSS CARLA COFFEE WRIGHT JOSH SHIPP	0 3 0	5.26% 0%
CIRCUIT CLERK (REPUBLICAN PARTY)			SPENCER TODER LUCAS KUNCE	3 24	5.26% 42.11%
Vote For 1 Total Votes	195		JEWEL KELLY CLARENCE (CLAY) TAYLOR	1 0	1.75% 0%
	195	100.00%	PAT KELLY TRUDY BUSCH VALENTINE RONALD (RON) WILLIAM	0 <b>25</b> 1	0% <b>43.86%</b> 1.75%
RECORDER OF DEEDS (REPUBLICAN PARTY)			HARRIS		1.70%
Vote For 1 Total Votes	199		STATE AUDITOR (DEMOCRATIC PARTY)		
DANIELLE STILL	199	100.00%	Vote For 1 Total Votes	52	
TREASURER (REPUBLICAN PARTY)			ALAN GREEN	52	100.00%
Vote For 1 Total Votes	195		US REPRESENTATIVE DISTRICT 7 (DEMOCRATIC PARTY)		
GRETTA TRIPP	195	100.00%	Vote For 1 Total Votes	55	
PROSECUTING ATTORNEY (REPUBLICAN PARTY)			JOHN M. WOODMAN KRISTEN RADAKER-SHEAFER	17 <b>32</b>	30.91% <b>58.18%</b>
Vote For 1 Total Votes	186		BRYCE F. LOCKWOOD	6	10.91%
	186	100.00%			


Precinct Summary Report PRIMARY ELECTION - TUESDAY, AUGUST 2, 2022 BARRY COUNTY, MISSOURI Election Results ROARING RIVER UNOFFICIAL ROARING RIVER

Date: 8/2/2022 Time: 8:17:44 PM CDT Page 3/3

Registered Voters 981 - Total Ballots 290 : 29.56%

US SENATOR		
(LIBERTARIAN PARTY)		
Vote For 1		
Total Votes	0	
JONATHAN DINE	0	0%
		070
STATE AUDITOR		
(LIBERTARIAN PARTY)		
Vote For 1	0	
Total Votes	0	
JOHN A. HARTWIG Jr.	0	0%
US REPRESENTATIVE DISTRICT 7		
(LIBERTARIAN PARTY)		
Vote For 1		
Total Votes	0	
KEVIN CRAIG	0	0%
US SENATOR		
(CONSTITUTION PARTY)		
Vote For 1		
Total Votes	0	
PAUL VENABLE	0	0%

0



100.00%

379

### Registered Voters 1,658 - Total Ballots 541 : 32.63%

Party Distribution			STATE AUDITOR (REPUBLICAN PARTY)		
			Vote For 1	455	
Total Ballots	541		Total Votes	455	
NON-PARTISAN	0	0%	DAVID GREGORY	64	14.07%
REPUBLICAN PARTY	465	85.95%	SCOTT FITZPATRICK	391	85.93%
DEMOCRATIC PARTY	76	14.05%			
LIBERTARIAN PARTY	0	0%	US REPRESENTATIVE DISTRICT 7		
CONSTITUTION PARTY	0	0%	(REPUBLICAN PARTY)		
US SENATOR			Vote For 1	454	
(REPUBLICAN PARTY)			Total Votes	454	
			JAY WASSON	124	27.31%
Vote For 1	450		ERIC BURLISON	151	33.26%
Total Votes	458		AUDREY RICHARDS	12	2.64%
PATRICK A LEWIS	2	0.44%	CAMILLE LOMBARDI-OLIVE	7	1.54%
ERIC SCHMITT	188	41.05%	SAM ALEXANDER	29	6.39%
BILLY LONG	95	20.74%	ALEX BRYANT	30	6.61%
ERIC GREITENS	81	17.69%	PAUL WALKER	6	1.32%
BERNIE MOWINSKI	2	0.44%	MIKE MOON	95	20.93%
C.W. GARDNER	0	0%			
DESHON PORTER	0	0%	STATE REPRESENTATIVE DISTRICT	Г 158	
VICKY HARTZLER	72	15.72%	(REPUBLICAN PARTY)		
DAVE SIMS	2	0.44%	Voto For 1		
MARK McCLOSKEY	9	1.97%	Vote For 1 Total Votes	402	
ERIC McELROY	1	0.22%			
DENNIS LEE CHILTON	0	0%	SCOTT CUPPS	402	100.00%
ROBERT ALLEN	1	0.22%			
DAVE SCHATZ	0	0%	ASSOCIATE CIRCUIT JUDGE DIVISI	ONI	
HARTFORD TUNNELL	0	0%	(REPUBLICAN PARTY)		
KEVIN C. SCHEPERS	0	0%			
RICKEY JOINER	1	0.22%	Vote For 1	396	
ROBERT OLSON	0	0%	Total Votes	290	
RUSSEL PEALER BREYFOGEL	0	0%	JOHNNIE COX	396	100.00%
Jr					
DARRELL LEON McCLANAHAN	2	0.44%	ASSOCIATE CIRCUIT JUDGE DIVISI	ON II	
111	-		(REPUBLICAN PARTY)		
CURTIS D. VAUGHN	2	0.44%			
			Vote For 1	379	
			Total Votes	319	
					100 000/

**ROBERT "BOB" FOULKE** 

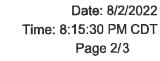
Precinct Summary Report PRIMARY ELECTION - TUESDAY, AUGUST 2, 2022 BARRY COUNTY, MISSOURI Election Results 0 SHELL KNOB UNOFFICIAL SHELL KNOB



Date: 8/2/2022 Time: 8:15:30 PM CDT Page 3/3

Registered Voters 1,658 - Total Ballots 541 : 32.63%

US SENATOR		
(LIBERTARIAN PARTY)		
Vote For 1		
Total Votes	0	
JONATHAN DINE	0	0%
STATE AUDITOR		
(LIBERTARIAN PARTY)		
Vote For 1		
Total Votes	0	
JOHN A. HARTWIG Jr.	0	0%
US REPRESENTATIVE DISTRICT 7 (LIBERTARIAN PARTY)		
Vote For 1		
Total Votes	0	
KEVIN CRAIG	0	0%
US SENATOR		
(CONSTITUTION PARTY)		
Vote For 1		
Total Votes	0	
PAUL VENABLE	0	0%



# Registered Voters 1,658 - Total Ballots 541 : 32.63%

PRESIDING COMMISSIONER (REPUBLICAN PARTY)			COLLECTOR OF REVENUE (REPUBLICAN PARTY)		
Vote For 1 Total Votes	442		Vote For 1 Total Votes	405	
CHAD JOHNSON STEVE BLANKENSHIP ANDREW W. HENBEST	<b>215</b> 202 25	<b>48.64%</b> 45.70% 5.66%	SKYLER BOWMAN	405	100.00%
COUNTY CLERK (REPUBLICAN PARTY) Vote For 1			(DEMOCRATIC PARTY) Vote For 1 Total Votes	76	
Total Votes	397		LEWIS ROLEN GENA ROSS	0 0	0% 0%
JOYCE ENNIS	397	100.00%	CARLA COFFEE WRIGHT	0	0%
CIRCUIT CLERK (REPUBLICAN PARTY)			JOSH SHIPP SPENCER TODER LUCAS KUNCE	0 0 <b>36</b>	0% 0% <b>47.37%</b>
Vote For 1 Total Votes	398		JEWEL KELLY CLARENCE (CLAY) TAYLOR PAT KELLY	0 1 4	0% 1.32% 5.26%
CRAIG WILLIAMS	398	100.00%	TRUDY BUSCH VALENTINE RONALD (RON) WILLIAM	35 0	46.05% 0%
RECORDER OF DEEDS (REPUBLICAN PARTY)			HARRIS		
Vote For 1 Total Votes	401		STATE AUDITOR (DEMOCRATIC PARTY)		
DANIELLE STILL	401	100.00%	Vote For 1 Total Votes	65	
TREASURER			ALAN GREEN	65	100.00%
(REPUBLICAN PARTY) Vote For 1 Total Votes	401		US REPRESENTATIVE DISTRICT 7 (DEMOCRATIC PARTY)		
GRETTA TRIPP	401	100.00%	Vote For 1 Total Votes	67	
PROSECUTING ATTORNEY (REPUBLICAN PARTY)			JOHN M. WOODMAN KRISTEN RADAKER-SHEAFER BRYCE F. LOCKWOOD	19 <b>36</b> 12	28.36% <b>53.73%</b> 17.91%
Vote For 1 Total Votes	392				
AMY BOXX	392	100.00%			